

George Mason University Police Department Community Policing Act Data

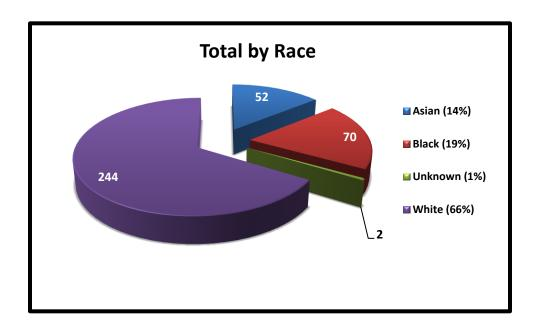


Jan. 1, 2023 - Mar. 31, 2023

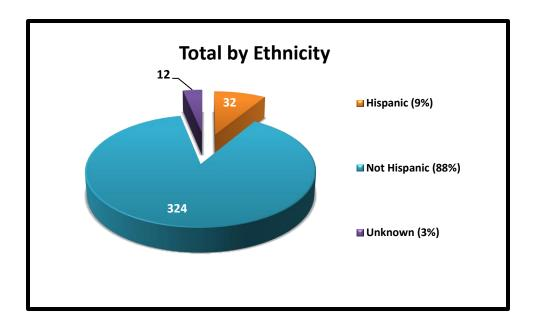
As per the mandate initiated on July 1, 2020 by Governor Northam, as well as the Virginia General Assembly, the information encapsulated in this report pertains to traffic stops initiated by sworn officers of the George Mason University Police Department. Data shows information regarding traffic stops from Jan. 1, 2023 – Mar. 31, 2023. The data used to formulate the following charts/graphs was submitted to the Virginia State Police on April 13, 2023. The next quarter information will cover the timeframe of Apr. 1, 2023 – Jun. 30, 2023 and will be due by July 15, 2023.

There were a total of 368 traffic stops from Jan. 1, 2023 – Mar. 31, 2023.

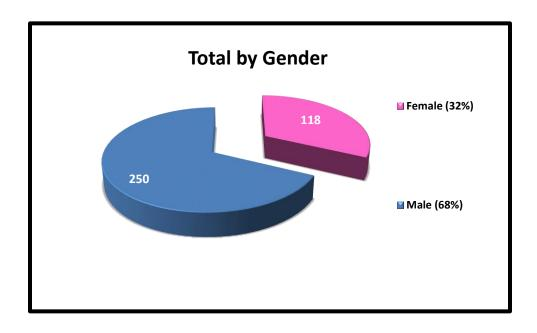
Of the 368 traffic stops, the following chart depicts the race of drivers upon officers initiating a traffic stop and making contact.



Of the 368 traffic stops, the following chart depicts the ethnicity of drivers upon officers initiating a traffic stop and making contact.

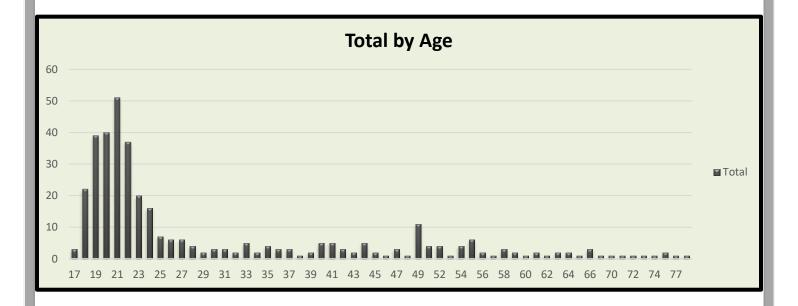


Of the 368 traffic stops, the following chart depicts the gender of drivers upon officers initiating a traffic stop and making contact.

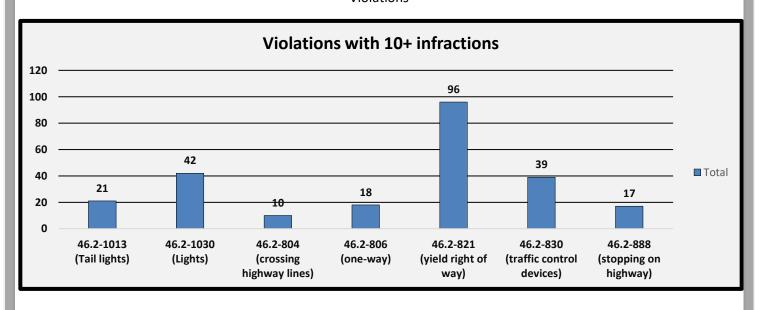


George Mason University Police Department - CPA Data

Of the 368 traffic stops, the following graph depicts the age of drivers upon officers initiating a traffic stop and making contact.



Violations



C	110000	I locition and the	. Dal:aa	D = == == == == == == == == == == == ==	CD V Data
George	iviason	university	Police	Department	- CPA Data

This report is a summary and *does not* contain all required data. If you wish to view all required data compiled by the Virginia State Police, you may visit https://data.virginia.gov/stories/s/Virginia-Community-Policing-Act-Data-Collection/rden-cz3h/

End of Report